

MORNING MANTRA





BEARS

WHAT'S FALLI



Daily Derivatives & Market Report

MAR 02, 2023

MARKET COMMENTARY



Bulls did not convince to continue northward journey on Thursday and once again bourses resumed southward ride ahead of weekly F&O expiry. After yesterday's rally, markets participants sold-off riskier shares in Thursday's session. Traders booked their profits, as further interest rate hikes keep investors nervous. There was cautiousness in the markets as US Bond yields extended their February gains, with the benchmark 10year yield briefly topping 4% for the first time since November. The 1-year Treasury yield rose above 5%. Investors' confidence took a hit after Fed official -- Raphael Bostic said "The U.S. central bank needs to lift the federal funds rate to between 5 percent and 5.25 percent and keep there 'well into 2024' in order to bring inflation under control". Cautious leads came from overnight trade at Wall Street also dented Indian markets' sentiments, following the release of a report from the Institute for Supply Management on U.S. manufacturing activity in the month of February. While the ISM said its manufacturing PMI inched up to 47.7 in February from 47.4 in January, a reading below 50 still indicates a contraction.

Domestic equity Markets started day on negative note on the back of heavy selling pressures in IT and Banking counters. Further, indices added more losses, as sentiments remained down-beat with Chief Economic Advisor V Anantha Nageswaran's statement that the performance of the manufacturing sector and growth rate in private consumption expenditure in the December quarter of 2022-23 is appearing 'depressed' because of higher base. In late afternoon session, markets touched their day's low levels amid concerns about growth and the outlook for interest rates.

On the global front, European markets were trading lower with investors focusing on the release of preliminary euro zone inflation data for February. Asian markets ended mixed, as signs of rising inflationary pressures in the U.S. and hawkish comments from Federal Reserve officials cemented investor worries over further interest-rate hikes. Back home, Indian technology industry remained in focused after Nasscom president Debjani Ghosh has said that the Indian technology industry is set to grow by 8.4 per cent in FY23 to become a \$245 billion sector. She said the sector had revenues of \$226 billion in FY22. She added that the cross currency headwinds have shaved off over 2 per cent of the revenue growth.

MARKET SELFIE



MARKET SUMMARY

Close	Points	% Change
58909.35	-501.73	-0.84
17321.90	-129.00	-0.74
24453.47	-30.97	-0.13
27658.21	-59.92	-0.22
16152.75	-70.75	-0.44
29240.71	-249.76	-0.85
3336.40	8.05	0.24
3252.60	66.51	2.09
29434.04	-370.43	-1.24
45727.99	-403.29	-0.87
17118.11	45.15	0.26
19447.44	-33.75	-0.17
12.97	-0.03	-0.23
	58909.35 17321.90 24453.47 27658.21 16152.75 29240.71 3336.40 3252.60 29434.04 45727.99 17118.11 19447.44	58909.35 -501.73 17321.90 -129.00 24453.47 -30.97 27658.21 -59.92 16152.75 -70.75 29240.71 -249.76 3336.40 8.05 3252.60 66.51 29434.04 -370.43 45727.99 -403.29 17118.11 45.15 19447.44 -33.75

ADVANCE - DECLINE

Index	Advance	Decline	Unchanged

NSE	1116	1233	75
BSE	1581	1876	143

MARKET TURNOVER (₹ in Crs)

Segment	Current	Previous	Net %
BSE CASH	8098	3663	121
NSE CASH	54052	43975	23
NSE F&O	34499338	16639354	107

KEY INDICES RATIOS

INDEX	P/E	P/B	Dividend Yield
NIFTY	20.41	4.06	1.44
SENSEX	22.38	3.26	1.23

KEY NUMBERS TRACKER



FII – DII ACTIVITY IN CASH SEGMENT (₹ in Crs)

FII-DII*	Buy	Sell	Net
DII	5948	3819	2129
FII	20596	7825	12771

Note: FPI & DII Figures are provisional

FII ACTIVITY IN DERIVATIVES SEGMENT (₹ in Crs)

FII	Buy	Sell	Net
Index Futures	5908.07	6440.43	(532)
Index Options	2274632.26	2256380.06	18252
Stock Futures	10143.97	12725.10	(2581)
Stock Options	6606.05	6730.05	(124)

PUT-CALL RATIO	
Current	Previous
0.78	0.92
0.80	1.13
	Current 0.78

ollar Index	Current	Previous	% Change

D	X	Y

D

104.81

10-YEARS G-SEC YIELD

Country	Current	Previous	% Change
INDIA	7.441	7.434	0.09
USA	4.020	3.996	0.60

KEY COMMODITIES TRACKER (in \$)

Commodity	Current	Change Points	% Change
Gold	1835.13	-1.40	-0.08
Silver	20.80	-0.16	-0.80
Crude-Oil	78.29	0.60	0.77
Brent-Crude	84.89	0.58	0.69

CURRENCY FUTURES & INDEX TRENDS TRACKER



CURRENCY FUTURES

Expiry	Close	Change Points	% Change
28 MAR -23 USD-INR	82.71	0.09	0.11
28 MAR -23 EUR-INR	87.97	-0.21	-0.24
28 MAR -23 GBP-INR	99.10	-0.36	-0.36
28 MAR -23 JPY- INR	60.78	-0.42	-0.69

INDICES – SUPPORT-RESISTANCE-PIVOT LEVELS

Index	Close	S2	S1	Pivot	R1	R2
NIFTY	17322	17218	17270	17358	17410	17498
SENSEX	58909	58509	58709	59066	59267	59624
NIFTY FUTURES	17410	17298	17354	17436	17492	17574
BANK NIFTY	40390	40032	40211	40492	40671	40952
CNX IT	29717	29440	29579	29757	29896	30075
CNX MIDCAP	30487	30356	30421	30521	30587	30686
CNX SMALLCAP	9263	9217	9240	9273	9296	9329
INDIA VIX	12.97	10.09	11.53	12.54	13.98	14.99
4						

INDEX TREND ANALYSIS

Index	Daily	Weekly	Monthly
NIFTY	Sell	Neutral	Neutral
SENSEX	Sell	Neutral	Neutral
NIFTY FUTURES	Sell	Neutral	Neutral
BANK NIFTY	Sell	Neutral	Neutral
CNX IT	Neutral	Buy	Neutral
CNX MIDCAP	Neutral	Neutral	Neutral
CNX SMALLCAP	Neutral	Sell	Neutral
INDIA VIX	Sell	Neutral	Neutral

SECURITIES BAN IN F&O TRADES FOR 03-03-2022

NIL



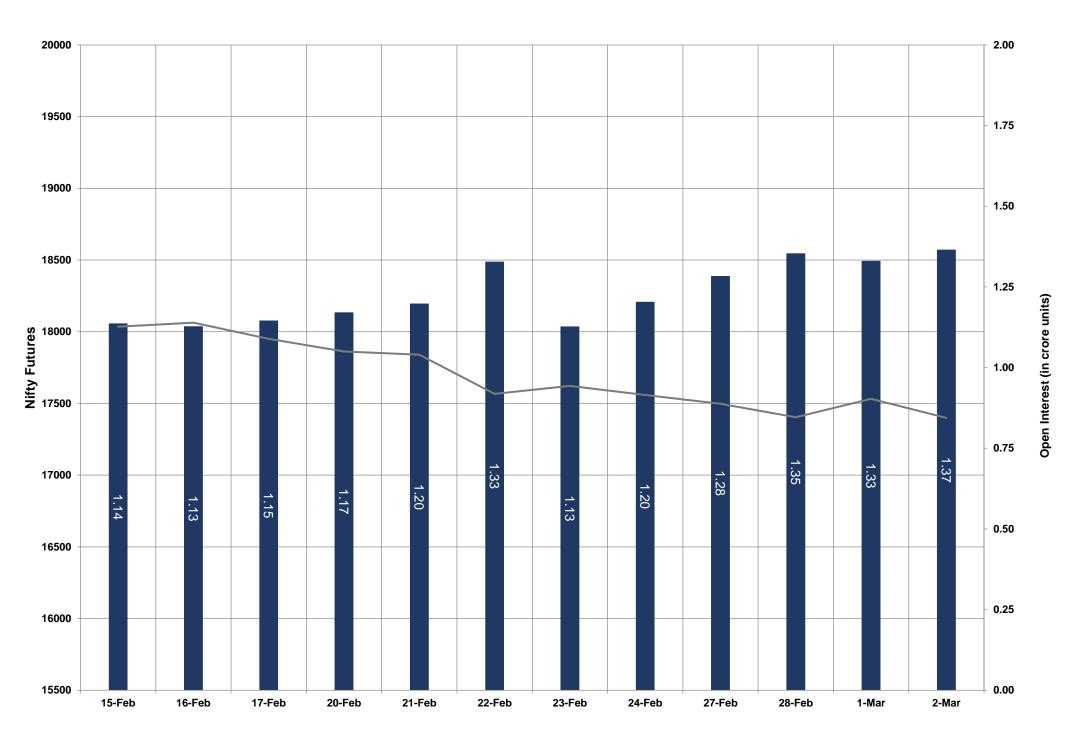
NIFTY

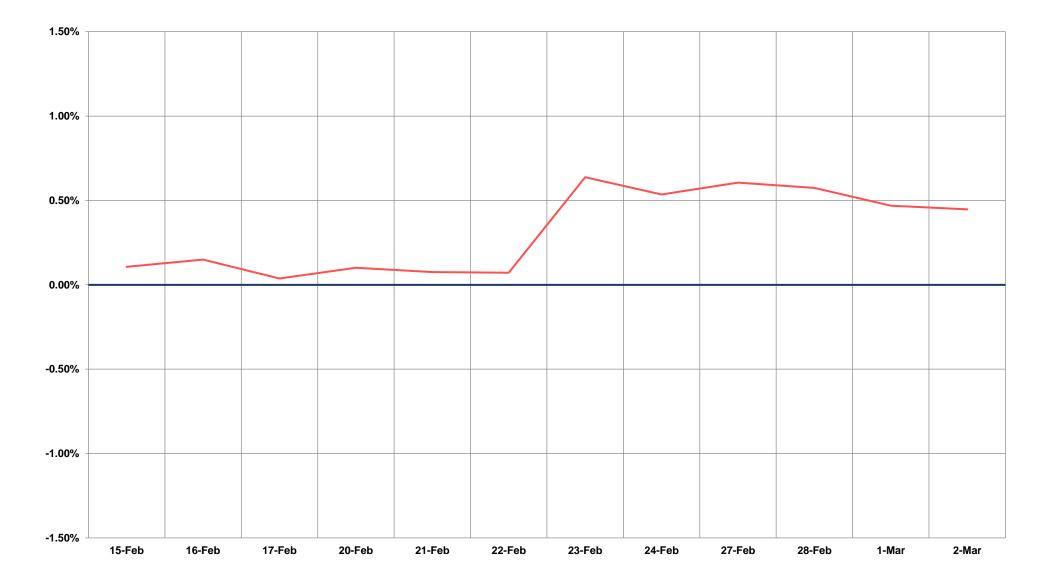


- Nifty Cash = 17321.90 (-0.74%)
- Resistance levels = **17460** and **17550**
- Support levels = 17250 and 17050



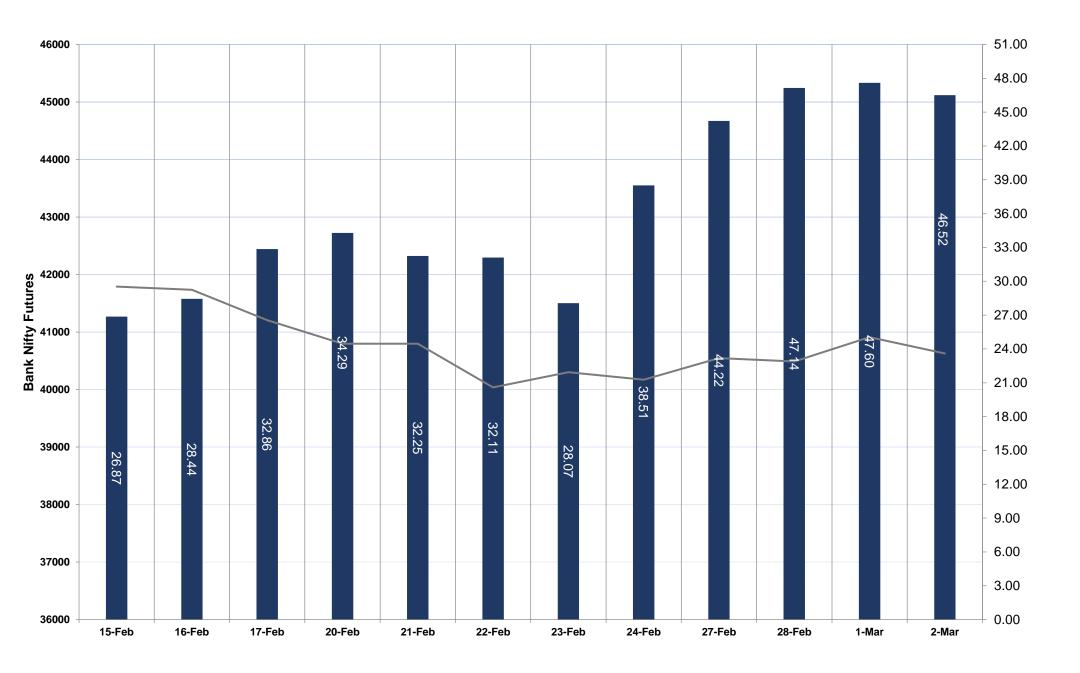
NIFTY FUTURES



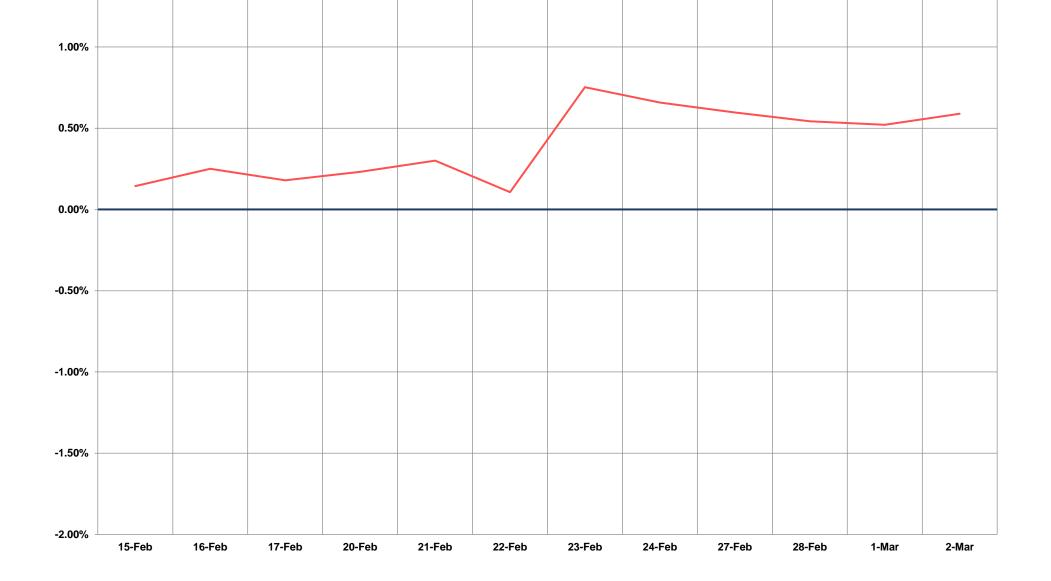




BANK NIFTY FUTURES

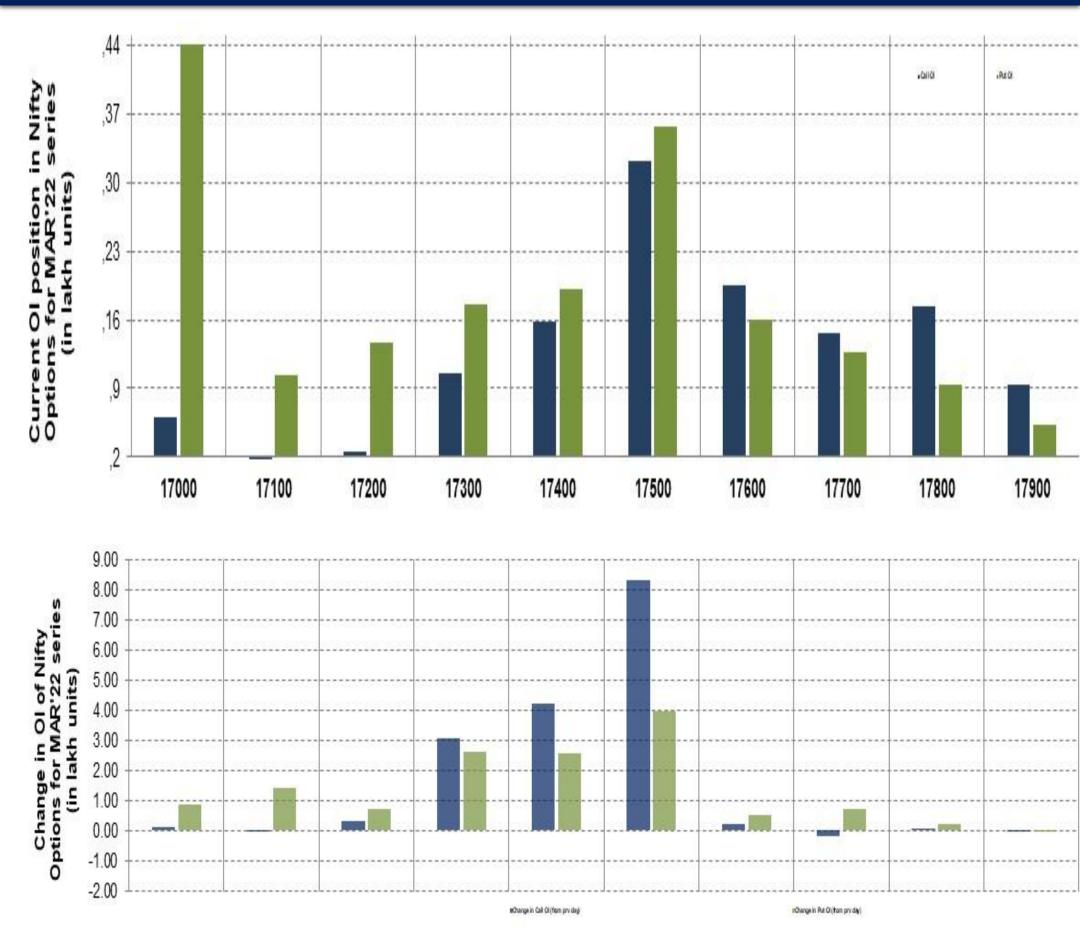


1.50%





NIFTY OPTIONS



- Most Active Nifty Call with an addition of 0.83 million in Open Interests is Strike Price of 17500
- Most Active Nifty Put with an addition of 0.39 millions in Open Interests is Strike Price of 17500
- Maximum Open Interest an outstanding was 3.20 millions for Calls at Strike Price of 17500
- Maximum Open Interest an outstanding was 4.42 millions for puts at Strike Price of 17000

Disclaimer



The Information provided by SMS or in newsletter or in any document has been prepared by Shah Investor's Home Ltd (SIHL). The Information provided by SMS or in newsletter does not constitute an offer or solicitation for the purchase or sale of any financial instrument or as an official confirmation of any transaction. The information contained herein is from publicly available data or other sources believed to be reliable, but we do not represent that it is accurate or complete and it should not be relied on as such. SIHL or any of its affiliates/ group companies shall not be in any way responsible for any loss or damage that may arise to any person from any error in the information contained in this report or SMS. This Information provided by SMS, reports or in newsletter is provided for assistance only and is not intended to be and must not alone be taken as the basis for an investment decision. The user assumes the entire risk of any use made of this information. Each recipient of this Information provided by SMS, report or in newsletter should make such investigation as it deems necessary to arrive at an independent evaluation of an investment in the securities of companies referred to in this information provided by SMS, report or in newsletter (including the merits and risks involved), and should consult his own advisors to determine the merits and risks of such investment. The investment discussed or views expressed may not be suitable for all investors. This information is strictly confidential and is being furnished to you solely for your information.

The information should not be reproduced or redistributed or passed on directly or indirectly in any form to any other person or published, copied, in whole or in part, for any purpose. The information provided by report or SMS is not directed or intended for distribution to, or use by, any person or entity who is a citizen or resident of or located in any locality, state, country or other jurisdiction, where such distribution, publication, availability or use would be contrary to law, regulation or which would subject SIHL and affiliates/ group companies to any registration or licensing requirements within such jurisdiction. The distribution of this Information provided by SMS or in newsletter in certain jurisdictions may be restricted by law, and persons in whose possession this Information provided by SMS or in newsletter comes, should inform themselves about and observe, any such restrictions. The information given or Information provided by SMS, report or in newsletter is as of the date of the issue date of report or the date on which SMS provided and there can be no assurance that future results or events will be consistent with this information. This information is subject to change without any prior notice. SIHL reserves the right to make modifications and alterations to this statement as may be required from time to time. However, SIHL is under no obligation to update or keep the information current.

Nevertheless, SIHL is committed to providing independent and transparent recommendation to its client and would be happy to provide any information in response to specific client queries. Neither SIHL nor any of its affiliates, group companies, directors, employees, agents or representatives shall be liable for any damages whether direct, indirect, special or consequential including lost revenue or lost profits that may arise from or in connection with the use of the information. Past performance is not necessarily a guide to future performance. The disclosures of interest statements incorporated in the Information provided by SMS, report or in newsletter are provided solely to enhance the transparency and should not be treated as endorsement of the views expressed in the report. The analyst for this report certifies that all of the views expressed in this report accurately reflect his or her personal views about the subject company or companies and its or their securities, and no part of his or her compensation was, is or will be, directly or indirectly related to specific recommendations or views expressed in this report.